Mines and Money Hong Kong March 25th 2014

Mr Giulio Casello
Managing Director & CEO
Sundance Resources Ltd







Competent Persons Statement and Disclaimer



Important Notice an Disclaimer

Certain statements made during or in connection with this communication, including without limitation, those concerning the economic outlook for the iron ore mining industry, expectations regarding iron ore prices, production, cash costs and to the operating results, growth prospects and the outlook of Sundance's operations including the likely commencement of commercial operations of the Mbalam-Nabeba Iron Ore Project and its liquidity and capital resources and expenditure, contain or comprise certain forward-looking statements regarding Sundance's operations, economic performance and financial condition.

Although Sundance believes that the expectations reflected in such forward-looking statements are reasonable, no assurance can be given that such expectations will prove to have been correct. Accordingly, results could differ materially from those set out in the forward-looking statements as a result of, among other factors, changes in economic and market conditions, success of business and operating initiatives, changes in the regulatory environment and other government actions, fluctuations in iron ore prices and exchange rates and business and operational risk management.

This presentation should be read in conjunction with the Annual Financial Report as at 30 June 2013, the half year financial statements together with any announcements made by Sundance in accordance with its continuous disclosure obligations arising under the Corporations Act 2001. Sundance undertakes no obligation to update publicly or release any revisions to these forward-looking statements to reflect events or circumstances after today's date or to reflect the occurrence of unanticipated events.

Competent Persons Statement

The information in this report that relates to Exploration Results and Mineral Resources is based on information compiled by Mr Robin Longley, a Member of the Australian Institute of Geoscientists, and Mr Lynn Widenbar, a member of the Australasian Institute of Mining and Metallurgy. Mr Longley and Mr Widenbar are consultants to Sundance and have sufficient experience which is relevant to the style of mineralisation and type of Deposit and to the activity which they are undertaking to qualify as a Competent Person as defined in both the 2004 and 2012 Editions of the "Australasian Code for Reporting of Exploration Results, Mineral Resources and Ore Reserves".

The information in this report that relates to Mineral Ore Reserves is based on information compiled by Mr Bruce Gregory, a member of the Australasian Institute of Mining and Metallurgy. Mr Gregory is employed by AMC Consultants Pty Ltd and is a consultant to the Company. Mr Gregory has sufficient experience which is relevant to the style of mineralisation and type of Deposit and to the activity which he is undertaking to qualify as a Competent Person as defined in the 2004 Edition of the "Australasian Code for Reporting of Exploration Results, Mineral Resources and Ore Reserves". Messrs Longley, Widenbar and Gregory consent to the inclusion in this report of the matters based on their information in the form and context in which it appears.

The information in this report that relates to Exploration Results, Mineral Resources and Ore Reserves was prepared and first disclosed under the JORC Code 2004. It has not been updated since to comply with the JORC Code 2012 on the basis that the information has not materially changed since it was last reported.

Exploration Targets

While the Company is optimistic that it will report additional resources in the future, any discussion in relation to the potential quantity and grade of Exploration Targets is only conceptual in nature. There has been insufficient exploration to define a Mineral Resource for these Exploration Targets and it is uncertain if further exploration will result in determination of a Mineral Resource. Exploration Targets for all High Grade and Itabirite styles of mineralisation have been estimated based on extensive field mapping, surface sampling and evaluation of airborne magnetic geophysics. Extensive drilling at the main Deposits of Mbarga and Nabeba have provided analogue examples of anticipated depths, rock densities and continuity of mineralisation and these factors have been applied conservatively to the Exploration Target estimation process at all additional Prospects. Estimation of approximate Exploration Target ranges at the Mbarga, Metzimevin, Meridional and Nabeba Deposits have benefited from proximal RC and diamond drillholes. However, there has been no exploration drilling at the remainder of the Prospects named Mbarga Southwest, Cabose South, Bidoumou Hills, Cabose Hills, Njweng, Mount Letioukbala, and Elogo. Therefore, approximate Exploration Target range estimations for these Prospects are of a lower confidence level at this stage of evaluation. Further activity on these Exploration Targets, including but not limited to, resource definition drilling is expected to be completed following financing of the Mbalam-Nabeba Iron Ore Project.

For more information pertaining to the Exploration Targets in line with Listing Rule 5.6 and Clause 17 of the 2012 JORC Code reporting requirements including modelling parameters and details, the ASX announcements pertaining to Exploration Results, Mineral Resources and Ore Reserves are all available on the Company's website www.sundanceresources.com.au.

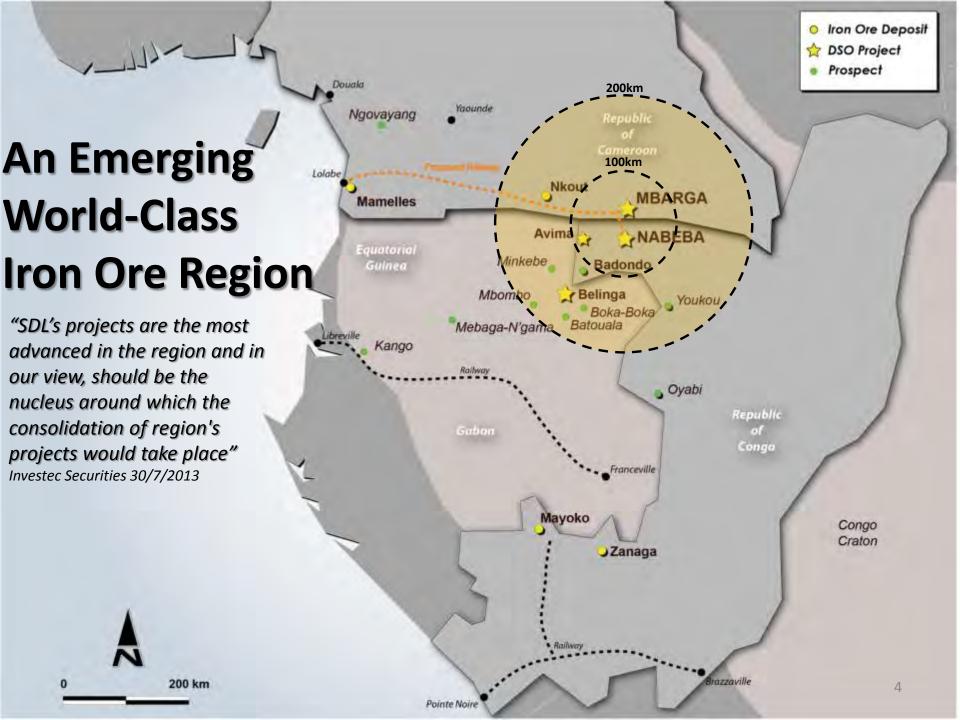
Specific details pertaining to Exploration Targets at the Mbarga-Nabeba Iron Ore Project were most recently included in the Quarterly Activities Report for the period ending 31 March 2013 which was released to the ASX on 30 April 2013 and is available from the website. The current High Grade Hematite Exploration Target ranges were first announced on the ASX on 20 June 2012 and Itabirite Exploration Targets shortly thereafter on 26 October 2012.

A World-Class Iron Ore Project



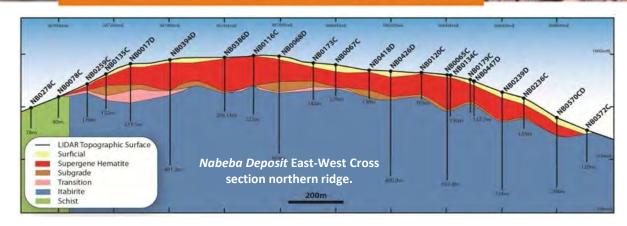
- Proposed mining 35Mtpa of Direct Shipping Ore (DSO) for minimum 10 years (Stage 1)
- Continued 35Mtpa concentrate product from Itabirite for further +15 years (Stage 2)
- Construction of a new 510km railway dedicated to transport of iron ore with 70km spur line
- New Mineral Terminal Facility capable of taking "China Max" bulk iron ore carriers

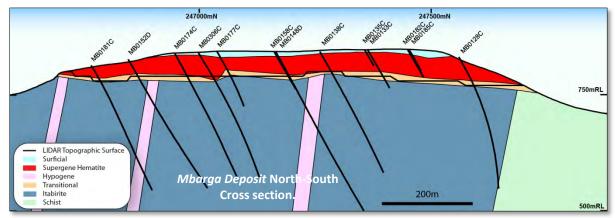




High Grade Hematite Resources



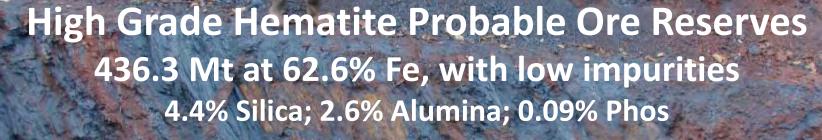




PROJECT HIGH GRADE HEMATITE RESOURCES	Tonnes (Mt)	Fe (%)	SiO ₂ (%)	Al ₂ O ₃ (%)	P (%)	LOI (%)
Indicated	748.0	57.2	9.2	4.4	0.098	3.8
Inferred	27.4	57.4	15.1	3.0	0.090	1.5
Total High Grade Resource	775.4	57.2	9.4	4.3	0.098	3.8

- High Grade Hematite Resources totalling 775.4Mt at a grade of 57.2% Fe
- Additional Exploration
 Target of approximately
 90 150Mt at a grade of
 55% to 65% Fe of High
 Grade Hematite on
 existing tenements*

*It must be noted that this range is an Exploration Target only, and not to be misconstrued as an estimate of Mineral Resources. The potential quantity and grade is conceptual in nature, that there has been insufficient exploration to define a mineral resource and that it is uncertain if further exploration will result in the determination of a Mineral Resource.



High Grade Hematite Ore Reserves	Reserve Classification	Tonnes (Mt)	Fe (%)	SiO ₂ (%)	Al ₂ O ₃ (%)	P (%)	LOI (%)
Ore Reserves Reported to ASX 24/12/ 2012	Probable	436.3	62.6	4.4 3	2.55	0.087	2.78

Comparable to product grades from the Pilbara



Itabirite Hematite Resources totalling 4.05 billion tonnes at 36.3% Fe

- Of the total 4,047 Mt Itabirite Resource, 1,431 Mt is at a grade of 38.0% and classified as Indicated; the remaining Itabirite is Inferred Mineral Resources.
- Exploration Target of approximately 9.3 to 13.2 Bt at a grade of 30% 40% Fe on existing tenements.*

Global Itabirite Hematite Resources		(%)	(%)	(%)	(%)	LOI (%)
Mbarga Deposit						
Nabeba Deposit	1,722	33.9	42.5	2.7	0.05	2.6
Total Itabirite Hematite Resource	4,047 ⁽ⁱ⁾	3 6.3	43.6	1.4	0.04	1.3

Itabirite Concentrate Product Specifications

	Fe (%)	SiO ₂ (%)	Al ₂ 0 ₃ (%)	P (%)	Grind Size (P80 microns)	Mass Yield (%)	Fe Recovery
BF Concentrate	66.6	3.5	0.3	0.03	53	48	84%
DR Concentrate	68	1.8	0.2	0.03	53	45	81%

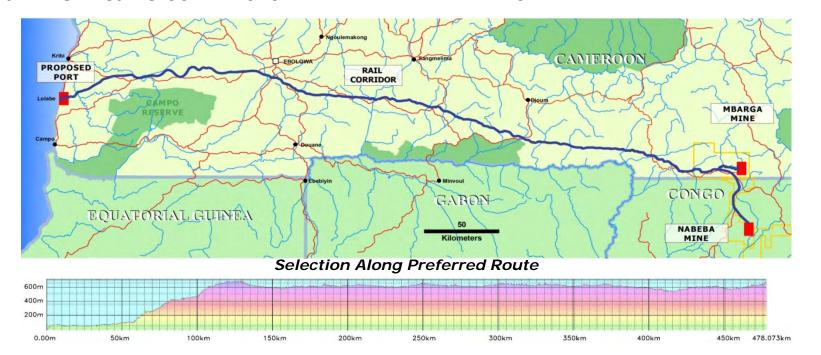
^{*}It must be noted that this range is an Exploration Target only, and not to be misconstrued as an estimate of Mineral Resources. The potential quantity and grade is conceptual in nature, that there has been insufficient exploration to define a mineral resource and that it is uncertain if further exploration will result in the determination of a mineral resource.



Infrastructure is Key

- Construction of 510km rail line to Mbarga
 70km spur line to Nabeba
- Standard gauge 32 t axle load
- 6 trains each comprising 3 locos & 190 wagons (expandable to ~100Mtpa)
- Environmental approval granted for Port, Rail and Mine in Cameroon in 2010

- Deep water near shore
- Single berth capacity for up to 45Mtpa
- Designed for 300,000 DWT "Chinamax" carriers
- Declaration of Land for Public Utility for Port in 2010; and for Rail Corridor in 2011



Capital Intensity \$134/t for Stage 1

- 640 metres of bridges in entire 580km of rail
- Large portion of railway construction cost is cut and fill
- 1km jetty directly into deep water no breakwater required
- Minimal dredging
- Simple crushing and screening facility
- Low power requirements (Diesel)

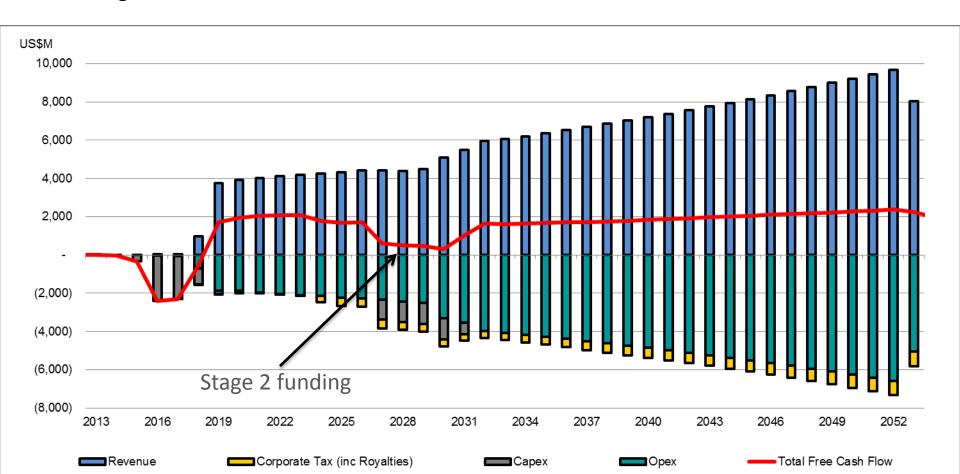


CAPEX (Stage 1: High Grade Hematite)	<u>US\$M</u> 2011 DFS Figures
Mining, Processing and Infrastructure	914
Rail	2,019
Port	537
Subtotal	3,471
PMC, Owners Costs and Contingency	1,214
Total (US\$M, real as at December 2010)	4,686

Robust Margins = Rapid Payback



- Very robust and increasing revenue streams (based on US\$100/t CFR China)
- Stage 1 capital expenditure (2011 DFS estimate) pay back in approx. 3 years
- Stage 2 construction can be funded from DSO cash flow



The Start of a new Cycle



- Iron ore majors current focus on cost reduction and increasing returns to shareholders
- They've slowed project expansions and eliminated investment in new projects
- This pull-back has opened up engineering, labour, and equipment providers

However...

- The oligopoly still reigns 70% of ore imported by China comes from the majors
- Chinese domestic iron ore production costs are increasing, while quality is decreasing
- China still planning to urbanise an additional 300m people over the next 15 years
- China's growth trend to continue albeit at slightly lower rates ~ 7%
- China's 5-year plan remains, requiring more than 50% of imported ore is Chinese-owned

Mbalam-Nabeba: A Strategic Fit



The NDRC (China's top economic planning authority):


"China to invest more in overseas iron ore"*

- 1. China's future iron ore requirement will continue to grow;
- 2. Long term, China will continue to depend on import seaborne iron ore;
- 3. The degree of monopolisation of global iron ore resources will continue to grow.

"Seek to form... cooperation by way of equity participation, balancing profit between iron ore price and steel product price, form JV in mine and mill construction"

"Have financial institutions, domestic and international railway construction companies, port constructors and power suppliers and even private sector pooling resources"; and

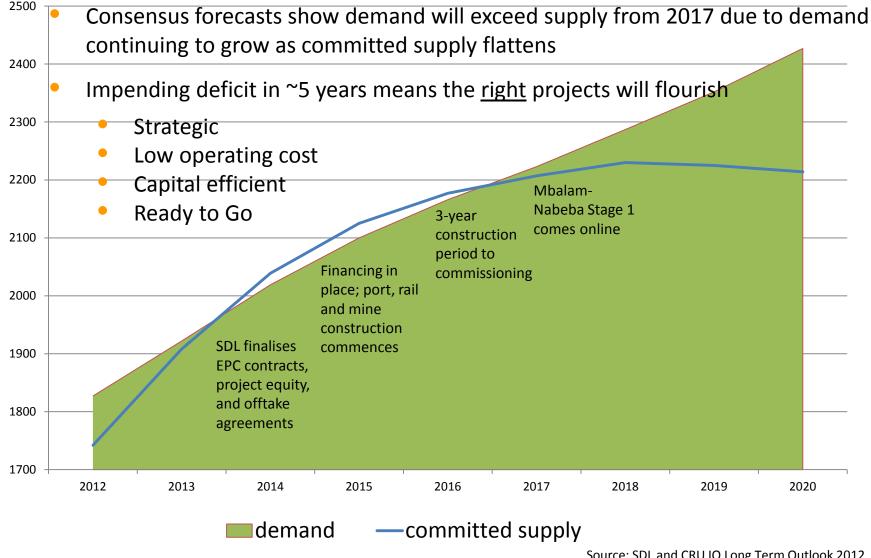
"Support Chinese companies investing in building steel mills and heavy industrial projects abroad"



* Source: National Development and Reform Commission (NDRC) Economic Analysis Paper, "Iron Ore Supply Security Strategy Requires Top Level Policy Design" (published 27/01/14) www.ndrc.gov.cn/jjxsfx/t20140127 577347.htm

This is Sundance's Time





The Development Strategy



- Financially separate the development of the port and rail infrastructure from the mine development and its associated iron ore product sales.
- Rail and port infrastructure approximately 80% of total construction costs.
- Tenders for rail and port received in December 2013; now engaged with two preferred parties (one Chinese; one Western).
- Tender bids included proposals for contractor-facilitated financing in a number of structures ranging from Engineering, Procure and Construct (EPC) with facilitated debt finance through to a Build-Own-Operate-Transfer (BOOT) solution.
- Prices and contract durations within the submissions fall within the range expected based on the cost estimates in our 2011 DFS.







Funding the Development



- Call for tenders issued in December 2013 for Mine Plant EPC with facilitated debt funding
- Funding can be supported by:
 - Off-take agreement with Noble
 - Partial mine equity sale (negotiations underway); and
 - Partial Project (port, rail and mine) equity sale (negotiations underway).
- Development plan includes contract mining with the selected mining company providing all of the required equipment and services to mine the Mbarga and Nabeba deposits.
- Actively in discussions with parties who have the capability and desire to provide these mining services.
- Sundance is confident that the Mine Plant EPC can be completed in a timeframe aligned with the finalisation of the port and rail EPC tender process (June 2014 Quarter).

Off-Take Agreement with Noble



- Firm off-take contract signed with leading global commodities trader Noble Resources
- Noble will off-take between 50% 100% of the product produced from the Mbalam-Nabeba mines for 10 years
- Clawback clause will allow project equity participants to buy up to 50% of the production
- Sales will be based on international standard pricing benchmark (Platts IODEX 62% Fe CFR China less freight costs) Free on Board (FOB) Lolabe Cameroon
- Contract will meet the requirements of financiers and therefore help support the project debt funding process
- Huge vote of confidence in Sundance and the future development of this world-class iron ore project (and region) by global trading giant Noble
- First step in the delivery on the strategy set out by the Company in July 2013

Corporate Structure



ASX Code	SDL
Ordinary Shares on Issue	3,079,369,367*
Total No. Shareholders	22,467*
Unlisted Options Performance Rights	464,522,735 21,866,176
Share Price	A\$0.09**
Market Cap	~A\$277M**

*As at 28 Feb 2014

* *As at 21 March 2014

Analyst	Recommendation	Target Price	
Patersons Securities	BUY	A\$0.26/share	
Macquarie	OUTPERFORM	A\$0.15/share	
GMP Securities	SPEC BUY	A\$0.20/share	
Breakaway Research	SPEC BUY	A\$0.16 - 0.19/share	

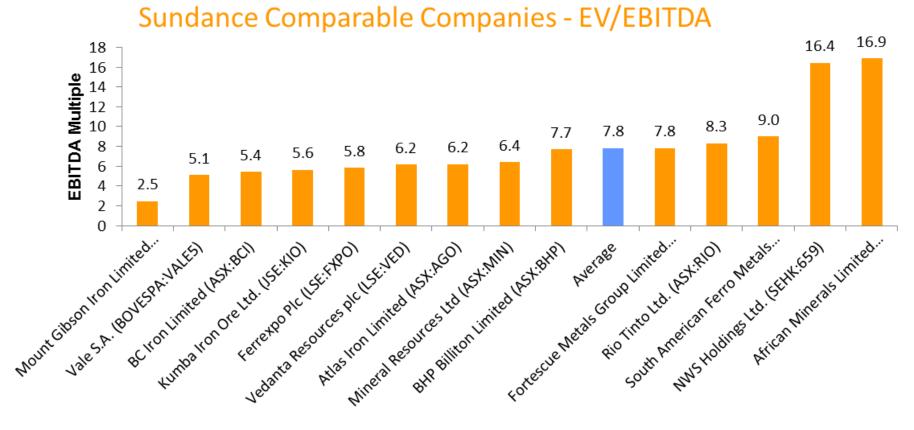
		And the property of the second	
Ī	Тор	Registered SDL Shareholders (as of 28 February 2014)	
ļ	1.	HANLONG (AFRICA) MINING INVESTMENT LIMITED	14.09%
l	2.	CITICORP NOMINEES PTY LIMITED	12.03%
l	3.	HSBC CUSTODY NOMINEES (AUSTRALIA) LIMITED	5.81%
1	4.	J P MORGAN NOMINEES AUSTRALIA LIMITED	4.50%
	5.	JP MORGAN NOMINEES AUSTRALIA LIMITED <cash a="" c="" income=""></cash>	2.62%
l	6.	HSBC CUSTODY NOMINEES (AUSTRALIA) LIMITED - A/C 3	2.00%
	7.	ABN AMRO CLEARING SYDNEY NOMINEES PTY LTD <custodian a="" c=""></custodian>	1.32%
	8.	UOB KAY HIAN (HONG KONG) LIMITED <clients a="" c=""></clients>	0.71%
	9.	BRISPOT NOMINEES PTY LTD < HOUSE HEAD NOMINEE NO 1 A/C >	0.70%
	10.	HSBC CUSTODY NOMINEES (AUSTRALIA) LIMITED <euroclear a="" bank="" c="" nv="" sa=""></euroclear>	0.65%



Upside Potential Once in Production



- Average EBITDA (First 10 Years) US\$1.8B
- Current ownership (76.5%) SDL Average EBITDA ~US\$1.4B
- Implied market cap of US\$10.9B (using average EBITDA multiple) = over \$3.50/sh



Graph depicts current producers. Estimates are for comparison if Project was in production today.

Continuing to Tick the Boxes





- Bankable off-take contract signed with Noble
- EPC contract for port and rail to be confirmed in 2Q 2014
- Tenders for mine plants close in April 2014
- Nabeba Mining Permit and Cameroon Convention are securely in place
- All environmental approvals including DUP for port and rail have been obtained
- DFS completed in 2011 confirms stage one is a technically and economically viable Project
- One of the only DSO projects in the world that is not controlled by a major mining company and is ready for development now
- Will unlock the potential of a new worldclass iron ore region which could produce upwards ~100Mtpa in the future

